TEA PESTS AND PESTICIDE PROBLEMS AND INTEGRATED MANAGEMENT

Gita Shrestha & Resham B. Thapa¹¹

ABSTRACT

Tea is one of the most popular beverage and main cash crops of Nepal with a very high export potential. Its plantation has expanded over 19000 ha with production of nearly 21 million kg per annum providing employment opportunity to 12000 farmers and many traders in Nepal. This plant suffers from more than 300 recognized pests, of which 25-30 insect pests occur regularly in poorly managed tea garden and some of them are major ones causing significant crop loss. Their recognition of field occurrence and incidence helps in devising management options to reduce crop loss. Therefore, a study was conducted to monitor insect pests, ascertain their nature of incidence and time of occurrence in tea garden in terai (Bhadrapur), foot-hill (Barne) and mid- hill (Kanyam) of eastern Nepal. Information was gathered by interacting with local tea gardeners, close observation in the field, collection of species and their identification in the laboratory, which showed that both terai and foot-hills with warmer climate harbored higher number of species than mid-hills. Their integrated management is essential for sustainable tea production.

Key words: Tea insect pests, field incidence, integrated management

INTRODUCTION

Tea is the oldest known beverage, native to China. It is one of the important plantation crops in the world. Its cultivation, processing and trade is expanding globally. The industry has grown globally into a \$20 billion (Kahn, 2015). Annually over 2.6 million mt of tea is consumed in more than 65 countries, where people drink some 4 billion cup of tea brew daily (Jain, 2001). It is an important commodity of international trade and it is also a cash crop and important export item of Nepal. Yield potential of tea has been estimated at 25,000 kg made tea per hectare per year with uniform weekly harvest. Nepalese tea, due to its unique flavor and aroma, is popular in domestic as well as international market. Tea industry and related trade provides employment and income to many people.

Research indicates that tea growing regions could decline in some parts of the world by up to 40 to 55 percent in the coming decades (Kahn, 2015). The productivity is declining due to unusual weather and large number of insect pests and diseases. About 5-10% crop loss has been estimated due to pest incidence, while crop loss has been increasing at present, which is as high as 15-25% (Sinha, 2010). Pest damage in China, decreased the yield by 10-20% in an average a year (Yongming, 1999). Mamun and Ahmed (2011) reported 10-15% loss in normal condition and as high as 100% in severe cases. It is even higher in Nepal due to indiscriminate use of pesticides. Therefore, it was necessary to study tea production scenario and insect pests through monitoring tea garden and identify their damage for better management to increase production/productivity of quality tea.

¹ Mechi Multiple Campus, and Institute of Agriculture and Animal Science, TU, Nepal

METHODOLOGY

This study was done in three topographical domains- terai plain (Bhadrapur Tea Garden), foot hills (Barnae Tea Estate), and mid hill (Kanyam Tea Garden). Periodic field visits, field survey and monitoring of insect pests, sample collection and identification of the pests were done during the tea flushing seasons. Standard insect collecting net was used to sweep in the tea garden. Thirty sweeping from each site were collected separately, brought in lab, sorted out and identified. In addition, visual observation was done in the field to see their feeding damage and also discussed with the local tea farmers for management. Additional information were gleaned through available literature tea production and integrated management of tea insect pests prepared for farmers IPM practices.

RESULTS AND DISCUSSION

Tea production trend: The total acreage and production of tea in Nepal is presented in Table 1. Both private companies and small holder farmers are involved in tea gardening. Tea plantation has expanded over 19000 ha with production of nearly 21 million kg per annum providing employment opportunity to nearly 12000 farmers and many traders. Tea plant has deep root system and so holds the soil strongly and contributes to soil conservation in hilly area of Nepal. Hence, plantation contributes to raise farmers' livelihood through employment generation and to national AGDP with its national and international trade.

Tea Plantation (ha)					Теа	a Productior	n (kg)
FY in AD	Private	Small H	Holders	Total	Private	Small	Total
		Farmers	Area			Holder	
2001/2002	8179	5575	4186	12346	5864720	1653855	7518575
2002/2003	8321	4314	12647	12643	6478000	1720000	8198000
2003/2004	8869	6252	6143	15012	7714669	3956535	11651204
2004/2005	8912	6854	6989	15900	7789893	4816188	12606081
2005/2006	8912	7154	7100	16012	8443907	5244330	13688237
2006/2007	9001	7593	7409	16420	9340754	5826989	15167743
2007/2008	9030	7791	7564	16594	9940311	6187179	16127490
2008/2009	9063	8184	7655	16718	999013	6218114	16208127
2009/2010	9159	8735	7968	17127	10237514	6370041	16607555
2010/2011	9331	9523	8120	17451	10749390	6688543	17437933
2011/2012	9798	9941	8351	18149	11416646	6893176	18309824
2012/2013	9953	11932	9084	19036	12120266	8467879	20588145

Table 1. Plantation and production trend of tea in Nepal (2001-2013)

Source: NTCDB, 2014

Both orthodox and CTC tea are produced and processed in Nepal (Figure 1): orthodox tea gardens are in the mountainous regions of Nepal at an altitude ranging from 3,000 - 7,000

Technical Paper

feet above the sea level. There are six major districts (<u>Ilam</u>, <u>Panchthar</u>, <u>Dhankuta</u>, <u>Terhathum</u>, <u>Sindhulpalchok</u> and <u>Kaski</u>), primarily in the eastern regions of Nepal that are known for producing quality orthodox tea. CTC tea is produced in lower altitudes in the fertile plains of Nepal, which are warm and humid, primarily in the <u>Jhapa</u> district, which is ideal for the production and processing of CTC tea. These gardens need to be well maintained following good production and management practices for quality tea production.



Figure 1. Tea-garden establishment and tea harvesting to consumer markets of CTC and Orthrodox tea

Pest occurrence/incidence : Over millions of insects have been known to exist on this earth, however, only few of them perhaps one percent is considered as pests of crops. Almost all pests have their natural enemies (predators, parasitoids) and moreover, insects play important role in pollination of crops and also provide service to us with their valuable products. Occurrence of different species of insects and mite at three sites is presented in Table 2. Terai and food hills harbored all eighteen pests (seventeen insect species and one mite), while common looper (*Buzura suppressaria* Guen), red slug caterpillar (*Eterusia magnifica* Butler) and red spider mite (*Oligonichus coffeae* Niet) were absent in tea garden during flushing period in mid hills. Regular monitoring of tea gardens in different ecological domain could provide good knowledge of all prevailing pest problems and their natural enemies, and necessary management options to device for eco-friendly pest management.

Table 2. Occurrence of insect pests of tea in terai, foot hill and mid hills of eastern Nepal	pal
---	-----

CN Common		Common				Occurrence		
SN	Common name	Scientific name	Order	Family	Terai	Foot hill	Mid hill	
1	Common	Buzura suppressaria	Lepidoptera	Geometridae	ſ	ſ	-	
2	looper Red slug	Guen Eterusia magnifica	Lepidoptera	Zygaenidae	Г	Г	-	

Technical Paper

	caterpillar	Butl					
3	Bunch caterpillar	<i>Andraca bipunctata</i> Walk	Lepidoptera	Bombycidae	ſ	ſ	ſ
4	Flush worm	Caspeyresia Ieucostoma Meyor	Lepidoptera	Eucosmidae	Г	Г	Γ
5	Tea tortix	<i>Homona coffearia</i> Nieth	Lepidoptera	Tortricidae	ſ	ſ	ſ
6	Leaf roller	<i>Gracilaria theivora</i> Walsm	Lepidoptera	Gracilariidae	ſ	ſ	ſ
7	Stem borer	<i>Zeuzera coffeae</i> Nieth	Lepidoptera	Cossidae	ſ	ſ	ſ
8	Root borer	Bactocera rubus Lin	Coleoptera	Cerambycidae	Г	5	Г
9	Cockchaffer	<i>Holotrichia impressa</i> Burn.	Coleoptera	Scarabaeidae	ſ	ſ	ſ
10	Red ant	<i>Oecophylla smaragdina</i> Fab	Hymenoptera	Formicidae	ſ	ſ	ſ
11	Brown cricket	Brachytrypes portentous Lin	Orthroptera	Gryllidae	ſ	ſ	ſ
12	Termite	Microcerotermes sp	lsoptera	Termitidae	Г	Г	1
13	Tea mosquito	Helopeltis theivora	Hemiptera	Miridae	Г	ſ	Г
	bug	Wct					
14	Tea jassid	<i>Emposca flavescens</i> Fab	Homoptera	Jassidae	ſ	Г	ſ
15	Tea aphid	<i>Toxoptera aurantii</i> Boyer	Homoptera	Aphididae	ſ	ſ	ſ
16	Scale insect	<i>Saissetia coffea</i> Walk	Homoptera	Coccidae	ſ	Г	ſ
17	Thrips	Taeniothrips setiventris Bagn	Thysanoptera	Thripidae	ſ	Г	ſ
18	Red spider mite	Oligonichus coffeae Niet	Acarina	Tetranychidae	ſ	ſ	-

Based on their feedings on different plant parts, the pests were categorized into three major groups, i.e. leaf, stem and root feeders (Table 2). Almost all pests (thirteen insect species and one mite species) showed their presence and preference to leaves feeding. Four species, i.e. stem borer (*Zeuzera coffeae* Nieth), cockchafer (*Holotrichia impressa* Burn.), red ant (*Oecophylla smaragdina* Fab) and tea mosquito bug (*Helopeltis theivora* Wct) were found feeding on stems and six species, i.e. stem borer (*Zeuzera coffeae* Nieth), root borer (*Bactocera rubus* Lin), cockchafer (*Holotrichia impressa* Burn.), red ant (*Oecophylla smaragdina* Fab), brown cricket (*Brachytrypes portentous* Lin) and termite (*Microcerotermes* sp) harbored feeding on roots (Table 2). Along with insect pests some important natural enemies of the pests are shown in Figure 2 and 3.

Tea plants are subjected to attack by many pests species and also kept in balance by their natural enemies. According to Chen and Chen (1989), 1034 species of arthropods, 82 species of nematodes, 1 algal and 350 fungal diseases associated with tea plants globally.

Table 2. Incidence of insect pests to different parts of tea plant in eastern Nepal

SN	Common	Scientific name	Order	Family	Pes	t incide	nce
	name				Leaf	Stem	Root
1	Common	Buzura suppressaria	Lepidoptera	Geometridae	ſ	-	-
	looper	Guen					
2	Red slug	Eterusia magnifica	Lepidoptera	Zygaenidae	ſ	-	-
	caterpillar	Butl			_		
3	Bunch	Andraca bipunctata	Lepidoptera	Bombycidae	Γ	-	-
	caterpillar	Walk		- ··	~		
4	Flush worm	Caspeyresia	Lepidoptera	Eucosmidae	ſ	-	-
5	Tea tortix	<i>leucostoma</i> Meyor <i>Homona coffearia</i>	Lonidontoro	Tortricidae	ſ		
5	rea tortix	<i>Homona coffearia</i> Nieth	Lepidoptera	TOTUTCIDAE	J	-	-
6	Leaf roller	Gracilaria theivora	Lepidoptera	Gracilariidae	ſ	_	_
0	Learroller	Walsm	Lepidoptera	Gracitarilidae	v		
7	Stem borer	Zeuzera coffeae Nieth	Lepidoptera	Cossidae	-	Г	Г
8	Root borer	Bactocera rubus Lin	Coleoptera	Cerambycidae		-	5
9	Cockchaffer	Holotrichia impressa	Coleoptera	Scarabaeidae	-	ſ	Г
		, Burn.					
10	Red ant	Oecophylla	Hymenoptera	Formicidae	ſ	Г	Г
		<i>smaragdina</i> Fab					
11	Brown cricket	Brachytrypes	Orthroptera	Gryllidae	ſ		Г
		portentous Lin					
12	Termite	Microcerotermes sp	lsoptera	Termitidae	-	-	Г
13	Tea mosquito	Helopeltis theivora	Hemiptera	Miridae	ſ	Γ	-
	bug	Wct			_		
14	Tea jassid	Emposca flavescens	Homoptera	Jassidae	Γ	-	-
45	-	Fab			~		
15	Tea aphid	Toxoptera aurantii Rever	Homoptera	Aphididae	ſ	-	-
16	Scale insect	Boyer <i>Saissetia coffea</i> Walk	Homoptera	Coccidae	ſ		
17	Thrips	Taeniothrips	Thysanoptera	Thripidae	л Г	-	-
17	i ili ips	setiventris Bagn	inysanoptera	mipluae	J	-	-
18	Red spider	Oligonichus coffeae	Acarina	Tetranychidae	5	-	-
	mite	Niet					

Many natural enemies of tea tree insect pests haven been reported from neighboring countries, China and India. Weiliang (1991) reported 173 species of insects of tea tree pests

belong to 29 families in 8 orders including 55, 19, 39 and 51 species of Coleoptera, Hemiptera, Diptera and Hymenoptera, respectivety, from Yunnan Province, China India, Similarly, Das et al. (2010) from India reported 94 species of predators and 33 species of paasitoids of tea insect pests. Such long term detail studies are need to record prevailing pests and their bioagents in tea gardens in Nepal. Eco-friendly management of the pests and conservation of such natural enemies following integrated approach help to maintain healthy tea garden and produce high quality tea.





Figure 2. Some insect and mite pests of tea



Technical Paper

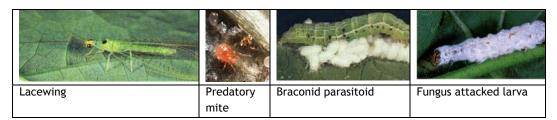


Figure 3. Some natural enemies of tea insect and mite pests

Pest and pesticide management: The methods used to protect tea garden from pests consist of field sanitation, cultural practices including healthy saplings, mechanical means, biological agents and judicious use of agro-chemicals and integrated pest management (IPM). But for immediate protection, use of chemicals is the most preferred choice of the farmers. Pesticide use in tea in general is said to be several times higher than in other crops. Even then, productivity trend in 83 tea estates spreading over 35,423 ha in three agro-climatic regions of Northeast India showed a decline of productivity from 17-20 years of age irrespective of cultivars and agro-climatic conditions. In the surveyed area in eastern parts of Nepal, more than 2 out of 3 heard about IPM. But in practice, there was none of the farmers adopting IPM in their field even in surveyed eastern tea areas of Nepal (Koirala, 2011).

Pesticide application: Annual import of pesticide in Nepal was 345 tons (a.i.) consisting of 33.25% insecticides, 48.35% fungicides, 15.49% herbicides, 2.37% rodenticides, 0.034% biopesticides and 0.50% others, respectively, valued at NRs. 374.90 million (\$ 4 million) per anum (Sharma et al., 2012). Among the agricultural commodity tea receives highest pesticide after cotton in Nepal (Thapa, 2003). Majority of farmers have been spending pesticides worth of more than NRs 9000 on their tea garden per annum (Koirala, 2011). The recent information gathering showed that tea farmers have been applying different pesticides to reduce pest incidence in their tea garden (Table 3). Koirala (2011) also reported nearly more than 20 different types of pesticides being used in tea garden. However, after the initiation of IPM on tea in Jhapa and Ilam farmers are aware of pesticide pollution and trying to explore alternative means of pest management in their tea gardens. Though farmers have been using WHO Cass II or safer pesticides, they are practicing cocktail preparation of two or more than two pesticides without knowing their compatibility, which is of serious concern to health and environment.

Table 3. Farmers applying different types of pesticides against target pests in their tea gardens

SN	Common name	Trade names	WHO Class	Target insect pests
1	Emamectin benzoate	Chemdoot (5%) SG, Kingstar (5%) SG, Proclaim-5 SG	II	Common looper, Red slug caterpillar
2	Flubendiamide	Fame-480 SC (39.35%) SC	II	Bunch caterpillar, Flush worm
3	Imidaclorprid	Admire (70%) WG, Allmida (17.8%) SL, Anumida (17.8%) SL, A-one (17.8%) SL, Atom Plus (17.8%) SL, Bildor (17.8%) SL, Champion (17.8%) SL, Chemida (17.8%) SL, Down-2000 (17.8%) SL, Guard (30%) SC, Himida (17.8%) SL, Imida-chlor (17.8%) SL, Jumbo (17.8%) SL, Maxforce-IC (2.15%) EC, Midas-2000 (17.8%) SL, Parrymida (17.8%) SL, Polar (30.5%) SC, Premise (30.5%) SC, Simida (17.8%) SL, Suryamide Gold (17.8%) SL, Tatamid (17.8%) SL, Tez (17.8%) SL, Magic (17.8%) SL, Victor (17.8%) SL, Yorker (17.8%) SL	11	Tea tortrix, Cockchafer, Stem borer, Root borer, Scale insects, thrips
4	Thiamethoxam	Actara (25%) WG, Arrow (25%) WG, Black Diamond (25%) WG, Caper (25%) WG, Maxima (25%) WG, Molara (25%) WG, Pele (25%) WG, Renova v, Slayer (25%) WG	II	Leaf roller
5	Metarhizium + Imidaclorprid	Cocktail spray mixing any of trade marks of Imidaclorprid with Metarhizium	-	Termites
6	Imidaclorprid + Thiamethoxam + Hexathyzox	Cocktail sprays mixing more than two pesticides	-	Tea mosquito bug, Tea greenfly, Tea aphid, Thrips
7	Insecticide + Magic Stick	Insecticide with adhesive materials	-	Scale insects
8	Dicofol	Coloner +S (18.5%) EC or servo oil and acaricide	II	Tea mites

Source: PRMS, 2013; EC=Emulsifiable concentrate, SC= Soluble concentrate, SG= Soluble Granule, SL= Soluble concentrate, WG= Water Dispersible Powder,

According to survey conducted by Koirala (2011), 40% of tea farmers applied pesticides ten times or more in one crop cycle. Pesticides are poisonous substances and they are to be handled with extreme care. On the basis of 'acute toxicity, pesticides are grouped into four 'hazard categories (Table 4). The label shows a square (set at an angle of 45°) divided into

two triangles. The lower triangle colored according to the hazard category and the upper triangle show the symbols of toxicity.

	Classification			LD50 pe	er kg body		Signal on
SN	Of pesticides	Signal word	Group	We	eight	Color Code	Container
	or pesticides			Solid	Liquid		Container
1	Extremely/highly	Skull and cross	IA	10 or	40 or less		- Annalan
	toxic	bones 'POISON' in red	lb	less		Bright Red	
2	Highly toxic	POISON' in red	II	10-100	40-400		-
						Bright	\checkmark
						Yellow	
3	Moderately toxic	DANGER	III	100-	400-4000		Exercises
				1000		Bright Blue	
4	Slightly toxic	CAUTION	NH	Over	Over 4000		
				1000		Bright	
						Green	

Table 4. Hazard categories of	plant protection formulations

Again, based on the types of pesticides used, various signs and symptoms of diseases/disorders have been observed among the tea growers and the relative risk also observed to be high. Lack of adoption of adequate protective measures were noticed to have increased the declining state of the health of farmers (Sharma, et al., 2012; Dey et al., 2013). For instance, in India, during the period of April 2010 to March 2011, a total 15321 samples were analysed by 2l participating laboratories. Residues were found in 1044 (6.8%) samples, out of which the residues were detected above maximum residue (MRL) in 188 (1.2%) samples (DACMA. 2011). Farmers in Assam often used pesticides ranging from high to extremely hazardous categories, like Organochlorides, Organophosphates, Carbamates and synthetic pyrethroids.

Some of the signs and symptoms felt by farmers with a higher prevalence were excessive sweating (31.8%), stinging /itching eyes (33.8%), dry/sore throat (20.5%), skin redness/white patches (32.8%), numbness/muscle weakness/muscle cramps (30.5%) chest pain/burning sensation (34.1%), excessive salivation (33.1%) (Dey et al., 2013). To reduce the pesticide environment pollution and MRLs on tea product, safer pesticides as a last resort have to be considered based on threshold of tea pests rather than routine application of pesticides. These days microbial and botanical bio-pesticides have gained popularity against different insect pests of various crops (Roy and Muraleedharan, 2014; Mukhopadhyay and Chakraborty, 2008).

In Nepal, MRLs of fresh vegetables has been started in Kathmandu valley, however, exportable commodities, like, tea, coffee, honey have not received such serious concern.

The MRLs of pesticides in tea have changed recently (Table 5). This has created strong pressure to the farmers on tea garden pest management and compelled them to move for safer and bio-pesticide materials.

Table 5. Selected tea tolerances/MRLs in western countries

SN	Active Ingredient	US Tolerance (ppm)	EU MRL (ppm)	Codex MRL (ppm)			
1	Acetamiprid	50.0	0.1*	none			
2	Bifenthrin	30	5	30			
3	Buprofezin	20	0.05*	30 (2013)			
4	Carfentrazone-ethyl	0.10	0.02*	none			
5	Chlorantraniliprole	50.0	0.02*	none			
6	Chlorpyrifos	none	0.1*	2			
7	Clothianidin	70	0.7	0.7			
8	Deltamethrin	none	5	5			
9	Dicofol	50.0	20	40 (2013)			
	Course William 2012 * Indiantes the Journal limit of another indiantes						

Source: William, 2013; * Indicates the lower limit of analytical detection.

Integrated Approach: The integrated management of tea was initiated with the government effort during II-Phage of the National IPM Program (2009-2013) in Nepal (Thapa, 2013). Tea growers participated in IPM-FFS in tea (Figure 4). During their training, farmers learn the principles of IPM: i) grow healthy crops, ii) observe the field regularly, iii) understand the agro-ecosystem and conserve natural enemies, and iv) farmers become expert. Then they apply all sound practices of IPM and practice accordingly. In fact, tea IPM in farming community (Farmers groups) relies on community tea plantation planning for IPM technology based production, processing and marketing with good record keeping in green book by each tea farmer to prove the traceability complying all their rules and regulations and code of conduct with truthful labeling of the product strictly following Local Good Agricultural Practices (LGAP) developed by the government for safe quality tea production. The production and income from tea has been found higher with quality in IPM practiced tea garden than in FP tea garden. This is also a transitional phase to transfer traditional chemical farming to eco-rich organic farming.

Technical Paper

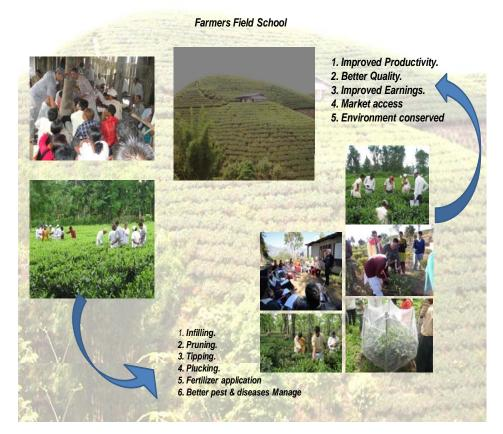


Figure 4. Participating farmers in IPM-FFS training and learning process

A comparative of organic and conventional farming system at two planting fields conducted in Tea Plantation in Malaysia clearly showed the advantage of organic farming system resulting in significantly higher soil pH (4.14 vs 3.38), leaf length (15.14 vs 13.19 cm), leaf width (7.33 vs 5.58 cm) as well as major polyphenol content in tea shoot (172.42 vs 107.03mg/g, while, conventional farming system revealed disadvantage of producing higher levels of ammonium (332.4 vs 45.2 kg/ha) and nitrate (39.0 vs 19.2 kg/ha) content in soil as compared to organic farming system (Chin et al., 2010).

Even after considering all above factors, tea cultivation and quality is affected by global warming. Climate change is expected to have a significant impact on global tea production (ITC, 2014). The changes in temperatures and rainfall not only altere the taste, aroma, and potential health benefits of the popular beverage but also the lives of farmers who grow

tea for a living. According to Hazarika (2011) from the 100 years of tea research, environmental impact is likely to take a serious threat in large areas especially old tea bushes. Field monitoring and light trap, which has often been used in the ecological studies of insect pests in agro-ecosystems are highly useful to alert regarding pest activity among farmers that may be effectively utilized to schedule different pest-management operations. Available recent technology can help development of super clone with most of the attributes which would sustain for long time, at least 40-50 years. Therefore, integrated approach of tea garden management following good practices and quality tea production is necessary to sustain this commodity and compete quality tea produce in the international market.

CONCLUSIONS

Important tea insect pests and mites have been recorded in tea garden in different ecological domains of eastern Nepal. In fact, sustainable tea cultivation mainly relies increasingly on alternatives to conventional chemical insecticides including farmers' indigenous practices for pest management with bioagents' conservation that are environment-friendly, resilience to climate and reduce the amount of pesticide in tea garden and residues in made tea. It is important to maintain a good balance between technological innovation and its applicability to tea industry and main focus should be for the solutions to ecological imbalance being caused by biotic and abiotic factors, and Tea-IPM takes care of all the concerned issues to sustain tea production in Nepal.

REFERENCES

- Chin, F.S., T.Y. Ho, K.P. Chong, M.B. Jalloh, and N.K. Wong. 2010. Organic versus conventional farming of tea plantation. Borneo Science 26: 19-26.
- DACMA. 2011. Monitoring of Pesticide Residues at National Level (Annual Report 2010-11. Department of Agriculture and Cooperation, Ministry of Agriculture, India.
- Das, S., S. Roy and A. Mukhopadayay. 2010. Diversity of arthropod natural enemies in the tea plantaintations of North Bengal with emphasis on their association with tea pests. Current Science 99 (10): 1457-1463.
- Dey, K.R., P. Choudhury and B. K. Dutta. 2013. Impact of pesticide use on the health of farmers: A study in Barak valley, Assam (India). Journal of Environmental Chemistry and Ecotoxicology 5(10): 269-277. Available on: <u>http://www.academicjournals.org/JECE</u>
- Hazarika, M. 2011. 100 years of tea research a journey of pride. Science and Culture 77 (9-10):347-352.
- ITC. 2014. Mitigating climate change in the tea sector. ITC, Geneva, Switzerland.
- Jain, N. K. (ed.). 1999. Global advances in tea science. Aravali Books International (P) Ltd., New Delhi, India. 882pp.
- Koirala, P. 2011. Study on pests and pesticide residue in tea in Jhapa and Illam districts of Nepal. Central Department of Zoology, Tribhuvan University, Nepal.

- Mamun, M.S.A and M. Ahmed. 2011. Prospect of indigenous plant extracts in tea pest management. International Journal of Agriculture Research Innovations and Technology 1 (1-2): 16-23.
- Mukhopadhyay, D.D.A. and R. Chakraborty. 2008. A noble bacterial pathogen (Enterobacter sp) isolated from the leaf roller Caloptilia theivora of tea of Darjeeling foothills. World Journal of Microbiology and Biotechnology 24:2727-2729.
- NTCDB. 2014. Tea statistics. Nepal tea and coffee development board, Kathmandu, Nepal.
- PRMS. 2013. Registered pesticides application booklet (Nepali). Pesticide Registration and Management Section, Plant Protection Directorate, Harihar Bhawan, Lalitpur, Nepal.
- Reid, A. 2014. Impact of climate change on tea quality (2014, January 20) retrieved 5 January 2015 from http:// phys. org/news/2014-01-impact-climate-tea-quality.html
- Roy, S., and N. Muraleedharan. 2014. Microbial management of arthropod pests of tea: current state and prospects. Applied Microbiology and Biotechnology 98 (12): 5375-5386.
- Sharma, D. R., R. B. Thapa, H. K. Manandhar, S. M. Shrestha and S. B. Pradhan. 2012. Use of pesticide in Nepal and impacts on human health and environment. J. Agric. & Environ. 13:67-74.
- Sinha, M. P. 2010. World tea production and manufacturing. Wishwell Publisher, New Delhi, India.
- TBI. 2014. Plant protection code: Policy on usage of plant protection formulations in tea plantations of India. Tea Board of India, West Bengal, India.
- Thapa, R. B. 2013. National integrated pest management program in Nepal" (UTF/NEP/059/NEP) Consolidation and Institulization Phage-II. Technical Report submitted to FAO, December 2013, Kathmandu, Nepal.
- Thapa, R.B., 2003. Pesticide pollution and integrated pest management. In: F. P. Neupane (ed.) Integrated Pest Management in Nepal. Proc. Natl. Sem. IPM in Nepal, 25-26 Sept. 2002. HIRI, Ktm, Nepal. pp. 175-194.
- Thapa, R.B., 1997. An overview of pesticide pollution in Nepal. Nepalese Hort., 1(1):31-39.
- Yongming, Yu. 1999. Agro-technology of tea in China. In: N.K. Jain (ed.) Global Advances in Tea Science. Aravali Books International (P) Ltd., New Delhi, India. pp. 481-500.
- Weiliang, L.G.X. 1991. A check list of natural enemy insects of tea tree pests from Yunnan. Department of Plant Protection, Yunnan Agricultural University, Kunming, China. Available on : http://en.cnki.com.cn/Article_en/CJFDTOTAL-YNLX199101014.htm
- William, R. 2013. MRLs from international beverage company perspective. Global Scientific and Regulatory Affairs, Atlanta, Georgia, USA.
- Zhongmao, Z. 2013. Pesticide residue in tea and its risk assessment. Tea Research Institute, Chinese Academy of Agricultural Sciences, Hangzhou, China.

-200-